



Sunny Tripower X powered by ennexOS

12 / 15 / 20 / 25

Integrated intelligence for future-proof system design







Integrated system manager

- Monitoring and control for up to 5 inverters (max. 135 kVA) included
- Direct access to Sunny Portal powered by ennexOS
- SMA Dynamic Power Control

Safety included

- SMA ArcFix arc-fault circuit interrupter
- DC overvoltage protection
- Simplified grid and PV system protection

Maximum yields

- Yield increase through integrated SMA ShadeFix
- I-V generator diagnostics¹⁾
- Direct selling with SMA SPOT
- SMA Smart Connected

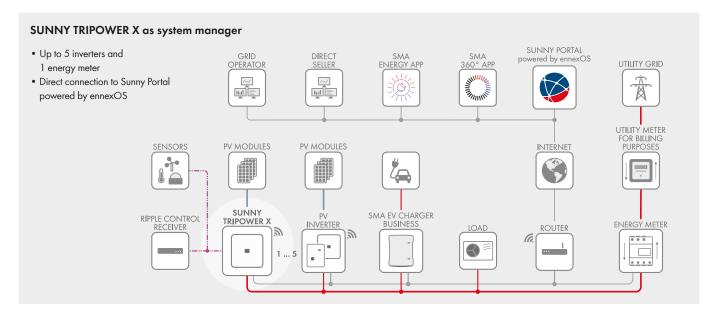
More flexibility

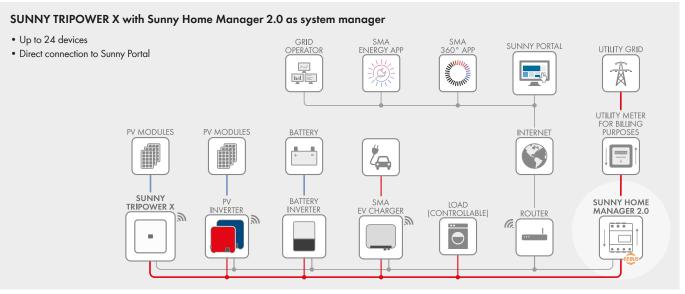
- 3 MPP trackers
- High input current for high-performance PV modules
- Modular design allowing expansion for future energy management functions

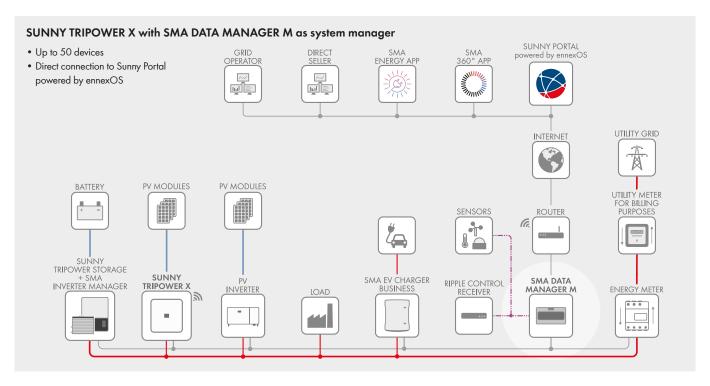
The new Sunny Tripower X is the innovative system solution for commercial and large home PV systems.

The integrated System Manager function with direct access to Sunny Portal powered by ennexOS monitors up to five SMA inverters and one energy meter. This enables the dynamic closed-loop control of active and reactive power via SMA Dynamic Power Control. Thanks to the wide input voltage range and the high input current capability, it is compatible with the latest generation of highperformance PV modules. The innovative enclosure design ensures efficient cooling of the electronic components and thus guarantees maximum lifetime of the Sunny Tripower X.

Commissioning can be performed quickly and easily as well as centrally for all devices in the system. During operation, users benefit from integrated software solutions: SMA ShadeFix increases PV yields even in the event of partial shading, while SMA ArcFix detects electric arcs effectively and can reliably reduce the risk of fire.







| Technical Data | Sunny Tripower X 12 | Sunny Tripower X 15 | Sunny Tripower X 20 | Sunny Tripowe X 25 |
|---|---|---------------------------|---|-----------------------|
| Input (DC) | | | | |
| Max. PV array power | 18000 Wp, STC | 22500 Wp, STC | | 37500 Wp, ST |
| Max. input voltage | | | 00 V | |
| MPP voltage range | 210 V to 800 V | 260 V to 800 V | 345 V to 800 V | 430 V to 800 |
| Rated input voltage | | 58 | 0 V | |
| Min. input voltage / initial input voltage | 150 V / 188 V | | | |
| Max. usable input current per MPP tracker | 24 A | | | |
| Max. short-circuit current per MPP tracker | 37.5 A | | | |
| Number of independent MPP trackers / strings per MPP tracker | | | / 2 | |
| | | 3 , | / _ | |
| Output (AC) | 10000 \\ | 1.5000 \\ | 20000 14/ | 0.5000 \\/ |
| Rated power (at 230 V, 50 Hz) | 12000 W | 15000 W | 20000 W | 25000 W |
| Rated apparent power / max. apparent power | | 15000 VA / 15000 VA | | |
| Nominal AC voltage | 220 | V / 380 V; 230 V , | / 400 V ; 240 V / 4 | 15 V |
| Voltage range | | 176 V to 275 V , | / 304 V to 477 V | |
| Grid frequency / range | | 50 Hz / 44 | Hz to 56 Hz | |
| 1 77 0 | | 60 Hz / 54 | Hz to 66 Hz | |
| Rated grid frequency / rated grid voltage | | 50 Hz , | / 230 V | |
| Rated output current / max. output current | 17.4 A / 36.6 A | 21.7 A / 36.6 A | 29 A / 36.6 A | 36.2 A / 36.6 |
| Feed-in phases / AC connection | | 3 / 3- | (N)-PE | |
| Power factor at rated power / adjustable displacement power factor | 1 / 0 overexcited to 0 underexcited | | | |
| Harmonic (THD) | < 3 % | | | |
| Efficiency | | | | |
| • | 00 0 0/ / 07 / 0/ | 00.00/ /07.00/ | 00.00/ /07.00/ | 00.00/ /00.0 |
| Max. efficiency / European efficiency | 98.2 % / 97.6 % | 98.2 % / 97.8 % | 98.2 % / 97.9 % | 98.2 % / 98.0 |
| Protective devices | | | | |
| Input-side disconnection point | | | • | |
| Ground fault monitoring / grid monitoring | | • , | / ● | |
| DC reverse polarity protection / AC short-circuit current capability | | • . | / ● | |
| All-pole sensitive residual-current monitoring unit | | | | |
| Protection class (according to IEC 62109-1) / overvoltage category | | | | |
| (according to IEC 62109-1) | I / AC: III; DC: II | | | |
| Arc-fault circuit interrupter (AFCI) / I-V generator diagnostics | ullet / $ullet$ 1) | | | |
| DC surge arrester (type 2, type 1/2) | | | 0 | |
| | | | 5 | |
| General data | | | | |
| Dimensions (W/H/D) | 728 | mm / 762 mm / 266 mr | | 0.5 in) |
| Weight | | 35 kg (| (77 lbs) | |
| Operating temperature range | | -25°C to +60°C (| -13°F to +140°F) | |
| Noise emission, maximum (1 m) | 59 dB(A) | | | |
| Self-consumption (night) | < 5 W | | | |
| Topology / cooling concept | No galvanic isolation / OptiCool | | | |
| Degree of protection (according to IEC 60529) | IP65 | | | |
| | 4K26 | | | |
| Climatic category (according to IEC 60721-3-4) | 100 % | | | |
| Max. permissible value for relative humidity (non-condensing) | | 10 | 0 % | |
| Features / functions / accessories | | | | |
| DC connection / AC connection | | SUNCLIX / spri | ng-cage terminal | |
| LED display (Status / Fault / Communication) | | (| • | |
| Interface: Ethernet / local WLAN / RS485 (client) | | • (2 ports |)/•/01 | |
| Data protocols: SMA Modbus / SunSpec Modbus / Speedwire | | | 1) / • | |
| Multi-function relay / slot for expansion module | | | (1 port) | |
| , | | | 6 | |
| Number of digital inputs | | | | |
| Mounting type | Wall mounting | | | |
| SMA ShadeFix / Integrated Plant Control / Q on Demand 24/7 | • / • / • | | | |
| Off-grid capable | • | | | |
| Warranty: 5 / 10 / 15 / 20 years | | •/0, | /0/0 | |
| Certificates and approvals (more available upon request) | CE, UKCA; EN 50549-1/-2:2018; VDE-AR-N 4105:2018 incl. PAV,E; VDE-AR-N 4110:2018; TOR Erzeuger Typ A:2019-12; C10/C11:2019 & V1:2020 LV&MV VDE 0126-1-1:2013/ A1:20 VFR 2019; CEI 0-16/0-21:2019 & V1:2020; UNE 217002:2020; TED/749/2020 inkl. NTS2. EREC G99/1-8:2021 Type A; EIFS 2018:2; PSE 2018; NRS 097-2-1:2017; NBR 16149:2013 | | | |
| | | 52109-1/-2; AS4777.2:20 | | |
| System manager function | .200 | , , | , | |
| Total number of supported devices – of which: | | | 6 | |
| Maximum number of supported SMA inverters | 5 | | | |
| • | 1 | | | |
| Maximum number of supported energy meters | | | | |
| Maximum nominal system power of PV inverters (nominal AC power) | | 135 | kVA | |
| Centralized commissioning of all devices in the system | | | • | |
| Remote parameterization of SMA devices with Sunny Portal powered by ennexOS | • | | | |
| Direct selling via SMA SPOT (Germany) | | | • | |
| SMA Dynamic Power Control (e.g., zero export / Q(U)) | | C |)2) | |
| Type designation | STP 12-50 | STP 15-50 | STP 20-50 | STP 25-50 |
| | | | = - > 0 | |

Accessories



SMA Sensor Module MD.SEN-40¹⁾





DC surge arrester (Type I+II): DC_SPD_KIT7_T1T2 (Type II): DC_SPD_KIT6-10

Stild and Statum Propose are registered in the State State In Educacy, ACK State In Educacy, and page and a state State In St

SUNNY TRIPOWER X 12 / 15 / 20 / 25 powered by ennexOS



SMA ShadeFix - Intelligent energy yield optimization

Established product features and integrated software solutions will provide yield optimization throughout the system's entire service life. Even in the shade. SMA ShadeFix is a proprietary inverter software that optimizes energy yield in nearly every situation. SMA Smart Connected inverter monitoring offers enhanced safety by detecting errors at an early stage and automatically reporting them to the installer.



SMA ArcFix - Effectively preventing electric arcs

The arc-fault circuit interrupter (AFCI) effectively detects possible electric arcs in the PV system and the inverter stops feed-in operation before a fire can develop. SMA was one of the pioneers when AFCIs were introduced in the U.S. and has kept steadily improving this solution over the last decade. We will be equipping all our string inverters worldwide with our AFCI solution SMA ArcFix in the future. In this way, we will consistently raise the already high safety standard of PV systems yet further.



SMA Smart Connected - Proactive communication in the event of faults

SMA Smart Connected* allows you to monitor your inverter via the SMA Sunny Portal for free. If an inverter fails, SMA will proactively inform the system operator and the installer. This saves valuable working time and costs.

With SMA Smart Connected, the installer benefits from rapid diagnostics by SMA. This allows the installer to rectify the fault quickly and offer customers a range of additional and highly attractive services.

 * For details, see document "Description of Services - SMA SMART CONNECTED"